# **FRUIT LÖGISTICA** Online

# ONBOARDING GUIDE

# **One Profile – Many ways to be seen**



#### **FRUIT LOGISTICA Exhibitor List**

- ✓ Your company profile in a compact version available before, during and after the show
- $\checkmark$  Plan and organize your attendance

FRUIT

LÜGISTICA







#### **FRUIT LOGISTICA Online**

- ✓ A full version of your company profile including detailed information and different contact options
- ✓ Networking & Matchmaking

FRUIT LOGISTICA Online Platform

#### FRUIT LOGISTICA App

- $\checkmark$  The smart companion for the trade show
- Favorites and network contacts synchronized from the FRUIT LOGISTICA Online
- ✓ Available for iOS and Android

#### **Exhibitor List**

**IIIII** Messe Berlin

## Your Media Package The following services are included in your stand registration

### Primary Exhibitor Media Package

#### FRUIT LOGISTICA Online & App

- ✓ Basic company entry (company name, postal address, hall and stand number, telephone, email, branch codes, entry in the product key numbers)
- ✓ Contact persons with email and telephone
- ✓ Company profile (max. 4,000 characters)
- ✓ Company logo
- ✓ Link to social media profiles (Facebook, Twitter, YouTube etc.)
- $\checkmark$  Link to homepage
- Presentation of up to 10 products with description (max. 4,000 characters per product) and picture Please note: Only products and services in accordance with the product group index are admitted.
- $\checkmark\,$  Links to videos, PDFs and pictures to external websites
- $\checkmark$  Business matching & calendar

#### FRUIT LOGISTICA Online

- ✓ 1/4 tile for your company profile under "Exhibitors"
- ✓ Video & audio calls

FRUIT

LÜGISTICA

### Co-Exhibitor Media Package

#### FRUIT LOGISTICA Online & App

- ✓ Basic company entry (company name, postal address, hall and stand number, telephone, email, branch codes, entry in the product key numbers)
- $\checkmark$  Contact persons with email and telephone
- ✓ Company profile (max. 4,000 characters)
- ✓ Company logo
- $\checkmark$  Link to homepage
- ✓ Presentation of 1 product with description (max. 4,000 characters.) and picture
- Please note: Only products and services in accordance with the product group index are admitted.
- $\checkmark$  Business matching & calendar

#### **FRUIT LOGISTICA Online**

- ✓ 1/16 tile for your company profile under "Exhibitors"
- ✓ Video & audio calls

Co-exhibitors can book an upgrade to a main exhibitor media package

View in the Advertising Shop



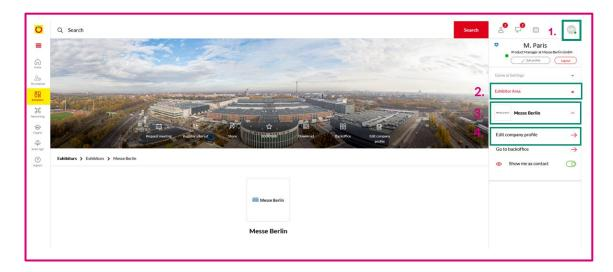


### Access to the Exhibitor Area & the Content Manager

The person named as the main contact during the process of the stand registration in the exhibitor portal is given access to the Content Manager in the exhibitor area of FRUIT LOGISTICA Online.

#### How to access the Content Manager:

- > First register on the FRUIT LOGISTICA online platform using the e-mail address you entered under "Main contact" when you registered your stand.k
- 1. Edit your personal profile and save it. Then click on "Settings" at the top right.
- 2. Open the tab "Exhibitor area".
- 3. Click on the company logo if you want to go to your company profile.
- 4. Click on "Edit company profile" to go to the Content Manager. This opens a new tab in the browser and you are directly in the Content Manager where you can edit your company data.
- > Once you have entered your data in the Content Manager, you can go back to FRUIT LOGISTICA Online and check the result.
- Changes can be made at any time.



Please note: Only the main contact will see the "Edit company profile" button. Other team members will not see this button. If several members are to edit the company profile, the link that opens in the new tab can be shared

4



FRUIT



### **Editing data in the Content Manager**

#### **General tips:**

- The navigation menu on the left will guide you through the various areas that need to be edited to complete your entry. You will also find additional links to further information.
- After editing each edit field, click on "Publish" in the top right-hand corner to save the changes.
- In each edit field, you can choose between the options "Translation German" or "Translation English" to edit the content in the respective language. We advise you to edit the information in both languages.

UIT GISTICA	Discard changes Publish
pany Profile	
uct Groups	O German translation   English translation
S	Company portrait
ucts	As the state-owned trade fair company, Messe Berlin makes a major contribution to the city's position. It designs, markets and organizes hundreds of live events every year. Its broad portfolio includes the global brands and leading trade fairs InnoTrans, ITB, FRUIT LOGISTICA and the International Green Week, as well as major conferences and outstanding events. With around 90 offices abroad, Messe Berlin markets its events in over 170 countries.
media	Every year around 25,000 media representatives from all over the world are accredited to the events at the company's headquarters under 4000 v the Radio Tower in Berlin alone. Messe Berlin strives to be an outstanding host to visitors at all of its events, to provide the best possible
s Releases	Short teaser text
Offers	You can enter a short teaser text here for search listings with max. 300 characters.
	(0/300)



### **Editing data in the Content Manager – Start page**

You can customise your main entry on the start page:

- 1. Logo & background image
- 2. Basic data & company description
- 3. Social media accounts

#### Tips:

- The background image must be uploaded in different sizes for the web and app view so that it looks good on all screens.
- We generally recommend a wallpaper or ambience image as a background image and advise against using an image with text.

	Di	scard changes Publish
Logo and Background Image		
Company Logo	Background Image for your Company Profile	
Drag your image here.	Drag your i	mage here
px, formats: jpeg, png, file size: max. 5 MB	Size: 2560 x 640 px, format: jp	peg, png, maximum size: 5MB
Browse files Delete current image	Browse files	Delete current image
	Company Logo Drag your image here. Image size: 500 x 500 px, formats: jpeg, prg, file size: max. 5 MB Browse files	Logo and Background Image         Company Logo       Background Image for your Company Profile         Drag your image here.       Drag your image here.         Image size: 500 x 500 px, formats: jpeg, png, file size: max. 5 MB       Size: 2560 x 640 px, format; jpeg, profile         Browse files       Browse files



### **Editing data in the Content Manager – Product groups**

- > You select the product groups that apply to your company when you register your stand and these are automatically transferred to your company entry in FRUIT LOGISTICA Online. You can change the selected product groups at any time.
- > To open the selected product groups, please click on the displayed name and not on the adjacent arrow.
- > You can see the number of product groups already selected and those still available at the top right.

FRUIT LÖGISTICA	Discard chang	es Publish
Company Profile	Product Groups	Added (1) of 10
Product Groups	You can choose appropriate product groups for your company here. Please note that you can sele in your media package. If you have booked additional product groups, you can add them anytime.	ct as many product groups as included
Links	Search for product groups	
Products	Product groups ~	
Multimedia		
Press Releases	□ Technical systems >	
Job Offers	□ Logistics >	
Advertising Shop	□ Services >	





### **Editing data in the Content Manager – Links**

Click on "Add link" to open the editing area where you can enter and name a link.

FRUIT LÖGISTICA		Discard changes	Publish
Company Profile			
Product Groups	Links		
Links	You can add links to your websites and determ	ine adequate displayed titles for them.	
Products	○ German translation		
Multimedia			+ Add link
Press Releases		Links	
Job Offers		You can add links to your websites and determine adequate displayer O German translation  O English translation	j titles for them.
Advertising Shop		Visit our website	÷
		URL* www.messe-berlin.de	Displayed title* Visit our website
			+ Add link





(

1

1

1

1

### **Editing data in the Content Manager – Products**

- Click on "Add product" and then on "Product" to open the editing area where you can edit the product information.
- At the bottom of the editing area you will find three further tabs: "Links", "Product groups", "Multimedia".

**Important:** If you already have a completed entry from your participation in FRUIT LOGISTICA 2023, please still check the product groups entered for your existing products and update them if necessary. The product groups contribute significantly to the visibility of your products.

RUIT ÖGISTICA			Discard changes	Publish
ompany Profile	Products			
oduct Groups			ote that you can display as many products as ou can add them anytime.	included in your
nks				+ Add product
oducts	Products			
ultimedia	media package. If yo	describe products of your company here. Pl su have booked additional product presental	tions, you can add them anytime.	
ess Releases	Product		<u>ل</u>	the second secon
b Offers	Product Image		91	
vertising Shop	Hanga nos 10 An Swamani Mar yan Ana	Product description	Publication ending Uniter publication end date (English) this reput 4000 characteris.	
	[bileti curren	Ethioge Short leaser feet Hou on enter a short teaser for here for each		
		duct Groups Multimedia		
	Add links O German transl	lation 🛞 English translation	+ Add 204	





### **Editing data in the Content Manager – Multimedia**

Under "Multimedia" you can upload additional information material about your company such as PDFs, images and videos.

FRUIT LÖGISTICA	Discard changes Publish
Company Profile	Multimedia
Product Groups	Here you can attach further files to your company profile. You can add PDFs, images or short videos (recommended video format: MP4).
Links	Drag your file here. maximum size: 50MB
Products	Position Preview File
Multimedia	media-package_de(2).pdf
Press Releases	1 FRUIT LOGISTICA Media Package
Job Offers	fl24_app_smartphone_handy_screen_3er_simulation_mdesk.png
Advertising Shop	2 FRUIT LOGISTICA app





### Editing data in the Content Manager – Additional services: Press releases & Job offers

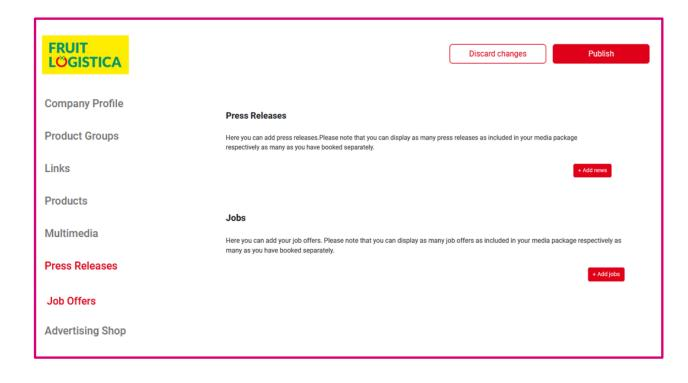
- If you would also like to reach journalists and young professionals via FRUIT LOGISTICA's digital channels, you can book additional content such as a press release or a job offer in the Advertising Shop.
- Immediately after booking in the Advertising Shop, this content is released for editing in the Content Manager.
- You can manage this content in the same way as a product (page 9).

Important: For job vacancies, please also specify a contact person!

View in the Advertising Shop

FRUIT

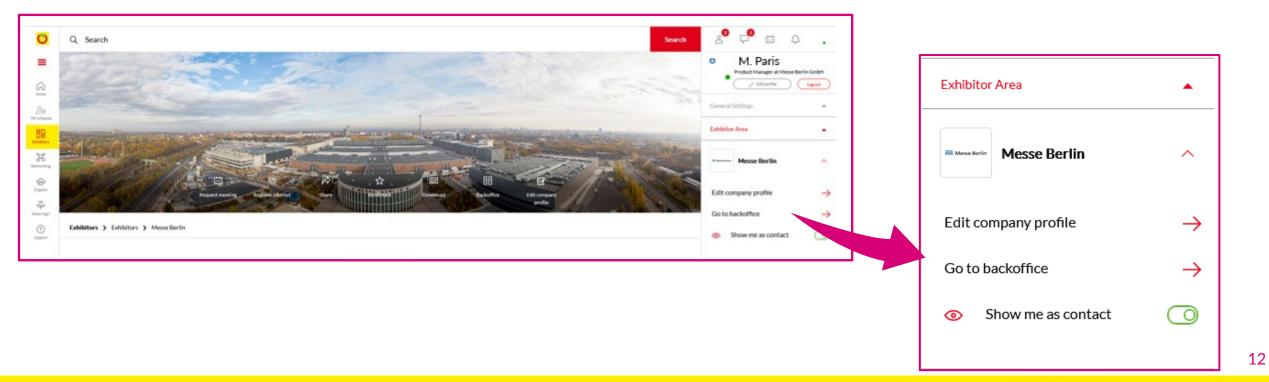
LÖGISTICA





### 3. Backoffice & Contact persons

- > In addition to access to the Content Manager, in the exhibitor area you will also find access to the "Backoffice" and the option of releasing your personal profile as a contact for your company.
- > In the backoffice, you have the option of entering additional company employees as contact persons for the company



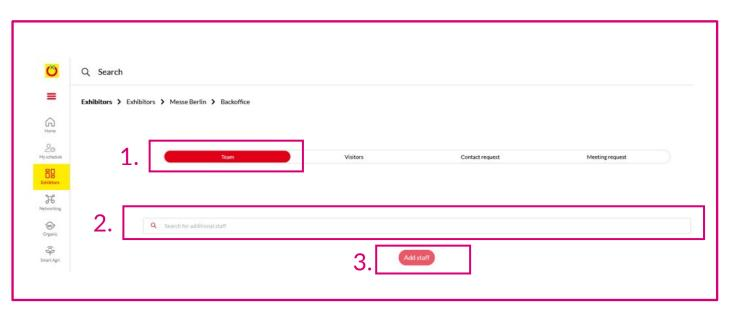


### **Adding contact persons**

- First invite your team members to create a networking profile on the platform.
- 1. Search for the names of your team members under the "Team" tab using the search bar.
- 2. Select the person and click on "Add staff".
- 3. The person will then appear in the company profile as a contact person for your company and can get in touch with other participants and arrange appointments for the trade fair.

#### **Further functions:**

- In the backoffice, you can see who has clicked on your company profile under the "Visitors" tab.
- Under the "Contact request" and "Meeting request" tabs, you will receive enquiries from visitors or companies who would like to contact you.







### **FRUIT LOGISTICA Advertising Shop**

#### More digital presence

FRUIT

LÜGISTICA

- Visit our Advertising Shop and be inspired by our highlights to find the right advertising for your company and stand out from the competition.
- To create an account in the Advertising Shop, please click here and then enter the e-mail address that you entered under "Main contact" when you registered your stand.
- You must also enter your customer number. You will find this next to your company name in our e-mail "FRUIT LOGISTICA Online is waiting for you". If you have not received this e-mail or do not have it to hand, you can ask our support team for your customer number.



CONTACT & SUPPORT for questions and advertising: +49 30 3038 2500 support@messe-berlin.de

